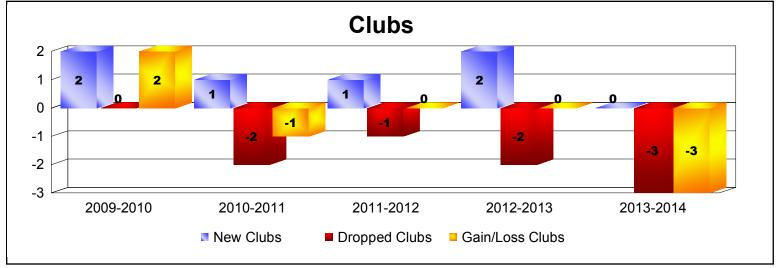
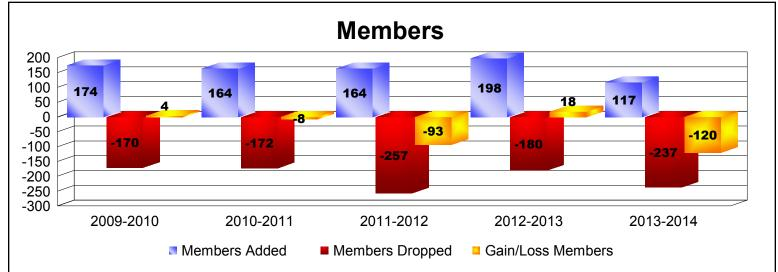
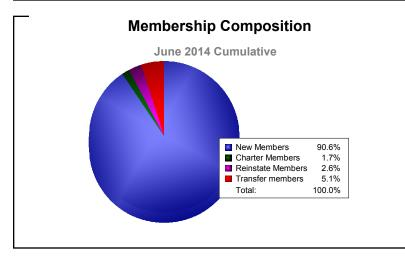
District 5 SKS

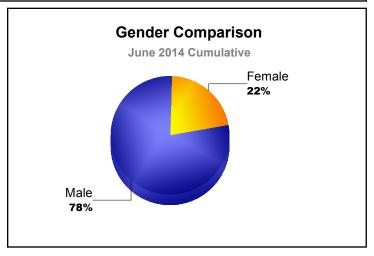
As of June 2014 Cumulative

Year	New Clubs	Dropped Clubs	Gain/ Loss Clubs	New Members	Charter Members	Reinstate Members	Transfer Members	Total Member Added	Total Members Dropped	Gain/ Loss Members
2009-2010	2	0	2	108	58	0	8	174	-170	4
2010-2011	1	-2	-1	119	38	2	5	164	-172	-8
2011-2012	1	-1	0	114	26	5	19	164	-257	-93
2012-2013	2	-2	0	130	52	9	7	198	-180	18
2013-2014	0	-3	-3	106	2	3	6	117	-237	-120
Average	1	-2	0	115	35	4	9	163	-203	-40









MBR0065 Page 1 of 1 9/2/2014 12:31:18PM